

IFTAUPDATE

2012 volume 19 issue 4

IN THIS ISSUE

- 1 President's Report to Colleagues
- 4 Calendar At-A-Glance
- 7 Congratulations New MFTA!
- 7 Congratulations New CFTes!
- 8 Save the Dates!
- 9 Education Lounge
- 9 Build Your Trading Systems on Behavioral Finance
- 10 Sentiment Zone Oscillator (SZO)
- 12 Technical Analysis and the Divine Proportions
- 14 The Three Rules of Protection
- 16 Member News
- 19 IFTA 2012 Conference Highlights
- 21 IFTA Member Societies
- 22 IFTA Update Education Lounge Submission Guidelines
- 25 IFTA Journal 2014 Call for Submissions
- 27 IFTA Journal 2014 Rate Card

Next issue March 2013

Submission Deadlines

Education articles: February 15—send submissions to newsletter@ifta.org

All other content: March 1—send submissions to admin@ifta.org

Advertise in the *UPDATE* and reach more than 6,900+ IFTA colleagues worldwide. For more information, go to www.ifta.org/ publications/newsletter/

a newsletter for the colleagues of the International Federation of Technical Analysts

President's Report to Colleagues

Dear IFTA Colleagues,

The year 2012 is soon coming to an end. It was a challenging year accompanied by many changes for IFTA.

It was IFTA's first year under its new Bylaws, agreed on in 2011 by societies at our meeting in Sarajevo. For the first time, we had an Audit Committee and a Nominating Committee in place. With this new structure, paired with a strong external management company, external audits and a sound internal treasury, we are very comfortable concerning the proper governance of the Federation.

Due to the new Bylaws, the terms of eight Directors expired and could not be renewed. A Nominating Committee was formed to interview and evaluate the 11 candidates that applied for these eight open positions. The committee was made up of the IFTA President, two IFTA Board members and two colleagues from Egypt and New Zealand. In the end, our members voted in eight out

of the 11 nominees to join the 2013 IFTA Board of Directors.

We say goodbye to:

- Mike Steele, who served as Treasurer and made important adjustments to the way we control our finances. It was Mike who arranged for our first external audit.
- Tim Bradley, who served IFTA for a very long time in different functions, and in his last term served as our Vice President of the Americas.
- **Regina Meani, CFTe**, who revived our *IFTA Journal* and edited it for many years.
- Gregor Bauer, Ph.D., CFTe, Chairman of the VTAD, was in charge of our exam management and helped IFTA establish a properly managed exam.
- At the top of this list, we have to say goodbye to Adam Sorab, FSTA, CFTe, who managed IFTA for the last three years as our President. Adam took over

IFTA UPDATE is a publication of the International Federation of Technical Analysts, Inc. (www.ifta.org), a not-for-profit professional organization incorporated in 1986.

International Federation of Technical Analysts 9707 Key West Avenue, Suite 100 Rockville, MD 20850 USA Email: admin@ifta.org * Phone: +1 240-404-6508

as President in 2010, a time when our Federation was still in rough seas. Adam steered IFTA out of troubled water into the safe harbor of good corporate governance. Adam's name will forever be connected with the introduction of the new Bylaws, external audit, sound finance, and the creation of proper procedure manuals in different areas.

On the other hand, I would like to take the opportunity to introduce to you the directors that are new to the IFTA Board:

- Deborah Owen, FSTA, CFTe, will be our Vice President of Europe. Deborah is a very dynamic person, and as the current president of the STA, she is the perfect choice for the VP Europe position.
- Aurélia Gerber, MBA, CFA, will be the new editor of the IFTA Journal and will also be responsible for the educational content of the IFTA Update. Aurélia served

President's Report [continued from page 1]

last year on the *Journal* team, although not as a IFTA Board member.

- Ralf Böckel, CFA, will be the new Treasurer.
 He has been a professional money manager
 for nearly two decades. As such, he is
 hard working, honest and credible—a
 person with all the attributes you hope
 to find in a Treasurer.
- Akihiro Niimi, MFTA, CFTe, is a Japanese investment professional working in New York. He has a strong business track record with experience in education. He will be responsible for the website.
- Roman Bogomazov will be our new

Conference Director. He is an educator at Golden Gate University and a member of the San Fransisco, US society, Technical Security Analysts Association of San Francisco (TSAASF), which is hosting our next Conference.

Again, I welcome our new Directors, and wish them all the best; we appreciate the commitment they have made to serve on the IFTA Board.

In addition to these changes that were decided in Singapore, Mr. Taichi Otaki,

CMTA, our long-term Vice President of Asia, stepped down from the Board in November. I want to thank him for all the work that he has done for IFTA over the years.

At the Annual General Meeting in Singapore, a decision was made by vote to exclude several societies from IFTA. According to our Bylaws, these societies were either not properly managed or did not fulfill their duties to IFTA. This decision will pave the way for new societies to emerge in these countries. And we hope to see these countries one day back in the IFTA family.

The 25th Annual IFTA Conference in Singapore was a big success. I would like to thank our former Conference Director Robert Grigg from the Australian Technical Analysis Association (ATAA) for having organised such a wonderful event and the Technical Analysis Society Singapore (TASS) for their help in hosting it. Robert managed to turn around the long-term trend of shrinking attendees and finished this wonderful event with a surplus. Congratulations.

Looking forward there are many positive things to come.

From this edition onwards, the *IFTA Update* will feature articles with a focus on education. Colleagues from all around the globe are encouraged to submit material to IFTA at newsletter@ifta.org (educational) or admin@ifta.org (for all other content). As an author, this is a platform that you

could use to promote yourself and to present your ideas to colleagues. IFTA will review and edit the material accordingly. Please review the Education Lounge Submission Guidelines on page 22.

We have posted our new syllabus for the CFTe program on the website. Over the past three years, the syllabus was modernised and adjusted to reflect latest developments and trends in technical analysis. It will be the basis for the examinations beginning May 1, 2014.

In the members-only section of the IFTA website, members can now share their research or register as speakers. (Please check with your local society for details.) The corresponding databases were designed and built in 2012.

Last but not least, the 26th Annual IFTA Conference, hosted by the Technical Security Analysts Association of San Francisco (TSAASF), will be held October 9–11, 2013. Roman Bogomazov, our new Conference Director, is putting together a wonderful event to meet, learn and socialise. I look forward to seeing you in San Fransisco. •

Best regards,

Rell Water

Rolf Wetzer, Ph.D. IFTA President

The World's Best Technical Analysis



Updata's technical analysis software is used by the world's leading technicians in over 50 countries.

- Compatible with over 20 data sources
- Advanced scanning and reporting
- World leading point and figure
- Custom Coding and System Testing
- Comprehensive Market Breadth Studies

Run Updata Advanced Analytics

on your Bloomberg.

Type APPS UPDATA <GO>

For further information please visit www.updataTA.com

New York | London | Singapore

IFTA2013

26th Annual Conference

9-11 October 2013 InterContinental Mark Hopkins Hotel San Francisco, California USA



Hosted By



www.tsaasf.org

Calendar At-A-Glance

Date		Торіс	Host	Speaker	Location	Time	Contact
Monthly		Presentations from local and international speaker on a comprehensive range of topics (sharemarket, CFDs, options, futures, foreign exchange (forex trading), methodologies, money management, psychology, etc.		Varies	Epsom Community Centre 200-206 Gillies Ave. Auckland, NZ	Varies	http://www.stanz.co.nz/
Monthly		Chapter leaders and their volunteer members serve as ambassadors for the CSTA and plan social and educational events for the area. Events include presentations by Industry Professionals, Technical Analysis experts and peer learning gatherings. Chapters also play a vital role in their community by connecting individuals and promoting Technical Analysis.	CSTA Chapters: Montreal; Ottawa; Durham; Toronto; Oakville; Kitchener, Waterloo, Guelph, Cambridge & Area; Calgary, Vancouver, Victoria, Winnepeg	Varies	Varies	Varies	www.csta.org
January	1	Certified Financial Technician (CFTe) Level II – registration opens for April 24 th examination through IFTA website	IFTA	NA	Varies	Varies	http://www.ifta.org
_	5	CFTe Level 1 Class Launch	STAN (Nigeria)	ТВА	PROT Training Hall, 77B Mobolaji Bank Anthony Way, Ikeja Lagos	10:00	admin@stanigeria.org, stanigeria@gmail.com
	8	Panel Session - Outlook for 2013	STA (UK)	Sunil Goel, Continuous Change Charts; Peter Goodburn, Wavetrack Intl;Steve Lucas, 3C Analysis	British Bankers Association Pinners Hall 105 - 108 Old Broad Street London, United Kingdom	18:00	info@sta-uk.org
	9	"Stacking the odds in your favour"	CSTA (Oakville Chapter)	Ziad Jasani, Independent Investor Institute	Queen Elizabeth Park, Rm C094	19:00- 21:00	www.csta.org
	12	CFTe Level	STAN (Nigeria)	ТВА	PROT Training Hall, 77B Mobolaji Bank Anthony Way, Ikeja Lagos	10.00	admin@stanigeria.org, stanigeria@gmail.com
	15	Open Discussion	CSTA (Durham Chapter, Canada)	Varies	304 Brock St. South Suite 100 Whitby Ontario, Canada	18:00- 20:00	www.csta.org
_	16	A Technical View of World Markets	ATAA (Australia)	Charles Browne	Ground Floor, Enterprise House, 136 Greenhill Road, Unley, Australia	19:00	http://www.ataa.com.au/ adelaide
_	19	Monthly Digest	STAN (Nigeria)	ТВА	PROT Training Hall, 77B Mobolaji Bank Anthony Way, Ikeja Lagos	10.00	stanigeria@gmail.com
_	22	Technical Indicators - Defining a Toolbox	SAMT (Switzerland)	Henrik Mikkelsen	Hotel City, Löwenstrasse 34, 8001 Zürich	18:00	http://www.samt-org. ch/events.php; Contact: s.straiton@sunrise.ch
_	25	Nigerian Stock Brokers Technical Analysis Training	STAN (Nigeria)	ТВА	PROT Training Hall, 77B Mobolaji Bank Anthony Way, Ikeja Lagos	10.00	stanigeria@gmail.com

Calendar At-A-Glance [continued from page 4]

Date		Торіс	Host	Speaker	Location	Time	Contact
February	4	Outlook for the bond, forex and commodity markets.	SAMT (Switzerland)	lan McAvity	Hotel City, Löwenstrasse 34, 8001 Zürich	18:00	http://www.samt-org. ch/events.php; Contact: s.straiton@sunrise.ch
	9	CFTe Training	STAN (Nigeria)	TBA	PROT Training Hall,	10.00	stanigeria@gmail.com
_					77B Mobolaji Bank Anthony Way, Ikeja Lagos		
_	15	IFTA Update submission deadline for educational articles (mid-March release)	IFTA	NA	NA	Varies	newsletter@ifta.org, Attn: Aurélia Gerber,
	16	Monthly Digest	STAN (Nigeria)	Adeshina Adetunji	PROT Training Hall, 77B Mobolaji Bank Anthony Way, Ikeja Lagos	10.00	admin@stanigeria.org
	19	Monthly Meeting – Topic TBA	STA (UK)	Ron William	British Bankers Association Pinners Hall 105 - 108 Old Broad Street London, United Kingdom	18:00	info@sta-uk.org
	23	STAN Conference/Journal Launching	STAN (Nigeria)	TBA	TBA	10.00	stanigeria@gmail.com
	28	Master of Financial Technical Analysis (MFTA) Alternative Path, Session 1 application deadline.	IFTA	NA	NA	NA	www.ifta.org
March	1	IFTA Update submission deadline for news content (mid-March release)	IFTA	NA	NA	Varies	admin@ifta.org,
_	8	Certified Financial Technician (CFTe) Level II—deadline to register for April 24 th examination	IFTA	NA	Varies	Varies	admin@ifta.org
	9	CFTe Training	STAN (Nigeria)	ТВА	PROT Training Hall, 77B Mobolaji Bank Anthony Way, Ikeja Lagos	10.00	Stanigeria@gmail.com
	15	Master of Financial Technical Analysis (MFTA) Session 2 (2012) paper submission deadline	IFTA	NA	NA	NA	admin@ifta.org
_	16	Board Meeting	STAN (Nigeria)	ТВА	ТВА	11.00	admin@stanigeria.org
	30	Monthly Digest	STAN (Nigeria)	ТВА	PROT Training Hall, 77B Mobolaji Bank Anthony Way, Ikeja Lagos	10.00	stanigeria@gmail.com
April	13	Quarterly Review /Meeting	STAN (Nigeria)	ТВА	PROT Training Hall, 77B Mobolaji Bank Anthony Way, Ikeja Lagos	10:00	admin@stanigeria.org
_	20	CFTe Training	STAN (Nigeria)	TBA	PROT Training Hall,	10.00	stanigeria@gmail.com
_					77B Mobolaji Bank Anthony Way, Ikeja Lagos		
_	24	Certified Financial Technician (CFTe) Level II Examination	IFTA	NA	Varies	Varies	admin@ifta.org; www.ifta.org
	27	Monthly Digest	STAN (Nigeria)	TBA	PROT Training Hall, 77B Mobolaji Bank Anthony Way, Ikeja Lagos		

Calendar At-A-Glance [continued from page 5]

Date		Topic	Host	Speaker	Location	Time	Contact
May	2	Master of Financial Technical Analysis (MFTA) Session 1 application, outline and fees deadline	IFTA	NA	NA	NA	admin@ifta.org
_	15	IFTA Update submission deadline for educational articles (mid-June release)	IFTA	NA	NA	Varies	newsletter@ifta.org Attn: Aurélia Gerber
_	31	IFTA Journal Call for Paper submission deadline	IFTA	NA	NA	NA	journal@ifta.org
June	1	IFTA Update submission deadline for news content (mid-June release)	IFTA	NA	NA	Varies	admin@ifta.org,
_	31	Master of Financial Technical Analysis (MFTA) Alternative Path, Session 2 application deadline.	IFTA	NA	NA	NA	www.ifta.org
August	15	IFTA Update submission deadline for educational articles (mid-September release)	IFTA	NA	NA	Varies	newsletter@ifta.org Attn: Aurélia Gerber
_	31	IFTA Journal applicants notification of acceptance/rejection	IFTA	NA	NA	NA	journal@ifta.org
September	1	IFTA Update submission deadline for news content (mid-September release)	IFTA	NA	NA	Varies	admin@ifta.org
October	2	Master of Financial Technical Analysis (MFTA) Session 2 application, outline and fees deadline	IFTA	NA	NA	NA	admin@ifta.org
_	8	IFTA Board of Director's Meeting	IFTA	Varies	InterContinental Mark Hopkins Hotel San Francisco, CA USA	ТВА	admin@ifta.org
_	8	IFTA 26 th Annual General Meeting (Members Only)	IFTA	Varies	InterContinental Mark Hopkins Hotel San Francisco, CA USA	TBA	
_	9-11	IFTA 26 th Annual Conference	IFTA & TSAASF	ТВА	InterContinental Mark Hopkins Hotel San Francisco, CA USA	Varies	admin@ifta.org www.ifta.org
_	15	Master of Financial Technical Analysis (MFTA) Session 1 (2013) paper submission deadline	IFTA	NA	NA	NA	admin@ifta.org
November	15	IFTA Update submission deadline for educational articles (mid-December release)	IFTA	NA	NA	Varies	newsletter@ifta.org, Attn: Aurélia Gerber,
December	1	IFTA Update submission deadline for news content (mid-December release)	IFTA	NA	NA	Varies	admin@ifta.org,
_	31	IFTA Journal web publication	IFTA	NA	NA	NA	http://www.ifta.org publications/journal/

Congratulations Congratulations New MFTA!

Mohamed Ashraf Mahfouz, MFTA, CFTe, CETA

MFTA Research Paper Title: "Points And Line Chart"



Mohamed is the Head of the Technical Analysis desk for **Dynamic Securities Brokerage Company** - CI-Capital member; the investment arm of the Commercial

International Bank (CIB), Cairo, Egypt.

He serves on the IFTA Board as VP of the Middle East and Africa region. He also serves as a board member in the Egyptian Society of Technical Analysts (ESTA), head of the Internal Communication Committee and an Education Committee member in ESTA. He is one of the distinguished instructors in the Certified ESTA Technical Analyst (CETA) professional program. He also teaches in the Egyptian Investment Management Association (EIMA), Misr for Clearing, Settlement & Central Depository (MCSD) and the Arab Union of Stock Exchanges.

Mohamed graduated from the faculty of Economics & Political Science, Cairo University. He holds CETA & CFTe qualifications in Technical Analysis.

New CFTes!

Mohanned Said Arekat, SSTA

Sherif Ahmed Awad Nasser

Shaun Murison

Revelino Ryan Sequeira, ATA

Bhavik B. Patel, ATA

Stephane Denys

Etta Putra, AATI

Samuel Utomo, AATI

Razvan Marius Mihai

Michael Rohner, SAMT

Jean-Francois Owczarczak, SAMT

Stefan Pollklas, VTAD

Ranjeet Menon, ATA

Chan Cheung

Jatin Singh, ATA

Roberto Vignozzi, SAMT

Lee Hon Cheung, STA

Alison Hyde, STA

Nuno Lampreia, STA

The Future of Technical Analysis has arrived.



Discover a whole new world of possibilities at www.mav7.com/ifta



Save the Dates!



Certified Financial Technician (CFTe)—Level I

See our website for further instructions www.ifta.org/certifications/registration/. Download Syllabus and Study Guide: ifta.org/public/files/publication-downloads/2013-CFTel_Syllabus.pdf

Certified Financial Technician (CFTe)—Level II

CFTe Level II	Session 1	Session 2
Date	24 April 2013	TBA October 2013
Registration deadline	8 March 2013	TBA August 2013

Register at www.ifta.org/register/cfte2.php.

Download Syllabus and Study Guide at: ifta.org/public/files/publication-downloads/2013-CFTell_Syllabus.pdf For more information on the CFTe program, visit http://www.ifta.org/certifications



Master of Financial Technical Analysis (MFTA)

MFTA Alternative Path	Session 1	Session 2
Pre-Application deadline		
Application/outline deadline (if approved)		
Paper submission deadline	•	

(Session 1) Register at www.ifta.org/register/mfta_alt_session1.php/ (Session 2) Register at www.ifta.org/register/mfta_alt_session2.php/

MFTA Regular Path	Session 1	Session 2
Application/outline deadline		
Paper submission deadline		

(Session 1) Register at www.ifta.org/register/mfta_session1.php/ (Session 2) Register at www.ifta.org/register/mfta_session2.php/

For more information about the MFTA program, visit www.ifta.org/certifications/master-of-financial-technical-analysis-mfta-program/

THE F-1 TRADER **CHARTING COURSE**

Fast but Safe





For gold, silver, stocks, stock indices, futures, fx and options traders

Regardless if you are trading gold, silver, stocks, stock indices, futures, forex or options, you need to know about MARKET DIRECTION and TIMING. We are the Experts on teaching Market Direction and Timing.

KNOW WHEN TO ENTER & EXIT THE MARKETS


OPEN UNIVERSITY MALAYSIA -IPD & PI GRADUATE STUDIES ARE DEVELOPERS OF:


















The International Federation of Technical Analysts exams USA. www.ifta.org

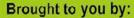






Managed by:







www.picapital.com.my

Education Lounge

Build Your Trading Systems on Behavioral Finance

by Hank Pruden, Ph.D. (TSAASF—USA)

Behavioral finance and technical market analysis are two sides of the same coin. Behavioral finance provides a sound, logical grounding in scientific models for understanding markets. Technical market analysis furnishes indicators for analysis and decision rules for taking action. Hence, the deeper and better the underlying theory about how markets work, the more reliable technical analysis can become.

Behavioral finance is essentially the study of how people *really* behave in markets, not how they are *theoretically supposed* to act according to the random walk hypothesis. Psychology and the social science disciplines of sociology and anthropology provide models for studying how real people actually behave in markets. Scientific research using these disciplines reveals that there are predictable patterns to human behavior.

A behavioral finance framework for systems building provides the structure for integrating

and interpreting indicators organized along the key dimensions of price, time, volume, and sentiment. A solid footing on the bedrock of behavioral finance can give the trader much greater Fortitude in the pursuit of his market technical analysis and much greater confidence in the setup, trigger, and follow-through of his trades.

What concrete advantages can a trader hope to gain from behavioral finance?

- Models to extract more and better information. Models of market behavior based on behavioral finance economize the number of indicators employed and help to extract more information from each indicator and from the interrelationships of indicators.
- A scientific basis for testing and diagnosis.
 Behavioral finance models provide a sound, scientific logic for understanding how and why

markets work, and therefore a sound guide for the selection, integration, and interpretation of market indicators.

- Creativity. Behavioral finance models help usher forth new ways to view markets and can spotlight overlooked indicators and techniques of great value.
- A confident edge in trading. A scientific rationale underlying a trade gives the trader greater confidence in entering trades, exiting trades, and following trends.
- Self-improvement. Behavioral finance is the solid ground upon which to build an understanding of trader psychology and mental state control. •

Hank Pruden, *The Three Skills of Top Trading,* John Wiley & sons, 2007, page 247





Sentiment Zone Oscillator (SZO)

by Walid Khali, MFTA, CFTe, CETA, (ESTA—Egypt)

SZO is a leading contrary oscillator that measures the extremes of a single stock. It measures and defines extreme bullishness (over-Optimism) that most probably leads to a change in sentiment that eventually changes the trend of the time frame under study. Vice versa, extreme bearishness (over-Pessimism).

Founded on the basic belief that after several waves of rising prices, investors start to get bullish on the stock with increasing confidence as the price has been rising for some time, Sentiment Zone Oscillator (SZO) measures that bullishness and marks its overbought levels, and vice versa; on the bearish side, SZO measures the bearishness for the declining prices and marks its oversold levels.

SZO should not be used alone in making buying and selling decisions, it should be used in conjunction with other indicators such as VZO and PZO.

The Calculation

SZO formula depends on the number of rising days to the declining one; it only uses the closing price as a separation rule. If the close of today is higher than the close of yesterday, it adds +1 to a variable; otherwise it adds -1. A triple exponential moving average of

that variable is divided by the total number of days of the period being studied.

Sentiment zone oscillator = 100 X (SP
$$\div$$
 Range $\frac{VP}{TV}$).

Where, SP (Sentiment Position) = X-days TEMA (± volume number of up days-number of down days).

And, Range = the period being studied.

Below is an explanation of the formula coded in AmiBroker software, using a sample data table containing only closing price.

• First, a variable is used to store +1 for higher close, or -1 for other closes.

$$R = If (C > Ref(C,-1), 1,-1);$$

• For smoothing, SP equals triple exponential moving average of R for a given period.

• Finally the SZO equals SP divided by Range, then multiplied by 100 to make the vertical scale oscillate between -100 to 100.

$$SZO = 100 X (SP/ Period);$$

The next table shows a data sample for 8 days for more clarity.

Figure 1: Made Up Data for Demonstration

Date	Close	R
01/01/2008	20.00	-
02/01/2008	20.50	+1
03/01/2008	20.00	-1
04/01/2008	21.00	+1
05/01/2008	22.00	+1
06/01/2008	21.50	-1
09/01/2008	22.50	+1
10/01/2008	23.00	+1

Equis Metastock® Formula

Period: = Input("Y", 2, 200,14);

R: = If (C > Ref (C,-1),1,-1);

SP: = Tema (R, Period);

SZO: = 100 * (SP/ Period);

SZO

From the above table, if the cumulative R for the selected period has a positive value, the oscillator will move up, otherwise it will move down.

SZO Trading Tactics

Overall Appearance

• Mathematically, the value of the SZO can record an extreme value of either 100 or

-100, if the indicator period chosen was equal to 1. However, that was deemed not practical; therefore, the default moving period for the SZO proposed in this paper is 14.

- According to that proposed default period (14), movements above 7 are considered overbought, while an oversold condition would be a move below -7.
- The zero does not have any importance as the oscillator only depends on extreme conditions.
- Crossing the -7 from below gives a buy signal, while crossing the +7 from above gives sell signal.

SZO has only one signal for buying and one for selling; its signals are not repeated much, as it only marks extreme conditions.

SZO Psychology

The psychology of the extreme value of the SZO is best described in J. Murphy's book Technical Analysis of the Financial Markets, the more bullish the forecast, the more aggressively that trader will approach the market. If most of market traders are bullish on a market, it is assumed that they have already taken their market positions. Who is left to buy and push the market higher? If the overwhelming sentiment of market traders is on one side of the market,

there simply isn't enough buying or selling pressure left to continue the present trend.

SZO Interpretation

When the oscillator reaches above 7, it indicates extreme optimism, and one should start to think contrary; vice versa, with the zone between -7.

The chart above shows almost 2 years of daily data for Dow Jones Industrial average. During that period SZO gave only 4 signals and they were all successful.

Figures 2-4 show, some examples from different markets applying the same technique.

Conclusion

SZO introduced a new way of changing regular daily data into a sentiment indicator,

which measures extreme cases of bullishness or bearishness towards a single stock.

SZO can be very useful in markets that lack sentiment data (such as, Consensus Numbers and Investor Sentiment Readings) to measure extreme sentiments.

SZO has one major disadvantage, which is the buy or sell signal has to be closed by another indicator such as VZO or PZO, as the extreme sentiment condition does not occur regularly.

John J. Murphy, *Technical Analysis of the Financial Markets* (USA: NYIF, first publication 1985)

This article is part of larger article published in TASC. (c)2012 Technical Analysis of Stocks and Commodities

Figure 3: Orascom Telecom (ORTE.CA) — Daily Data - Egyptian Exchange



Figure 2: Dow Jones Industrial index (DJI)—Daily Chart



Figure 4: Oils (Zeot.CA)—Daily Data—Egyptian Exchange



Technical Analysis and the Divine Proportions

by Mario Kfoury (LSTA—Lebanon)

I read an article in a local newspaper the other day qualifying technical analysis as the black magic of financial markets, which made me smile. I smiled because

of the ignorance and denial states in which most people live nowadays, totally disconnected from nature's laws and objective reality. While the author of the article meant no harm and on the contrary was praising and promoting our discipline in her writing, I am sure it will find some detractors or superstitious souls to use her mention of the words "black" or "magic" in a pejorative way.

When I first looked at a financial chart in 2007 I felt it was telling me something I did not understand. Nevertheless, with my recalcitrant, obstinate mind I entered the investment I wasn't supposed to enter and it was then that I began my quest and journey in technical analysis. I had to learn like everything else in my

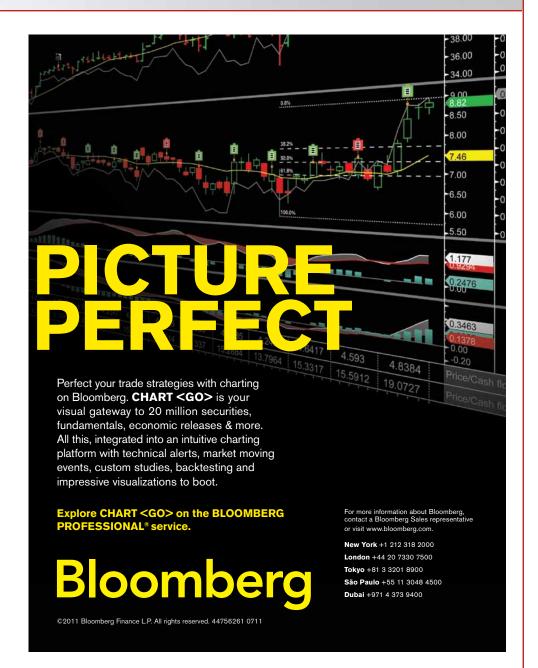
life, the hard way... Soon after, I was about to discover the most dynamic, the most passionate and vibrant of all disciplines, as need is the mother of invention.

Everything in nature responds and obeys to certain laws, call them natural, universal, cosmic, divine; financial markets are no exeption. Some mystics find it captivating

> other existentialists compelling to call them "religious", some very wise men consider them alchemy or science! Ever since the dawn of time humans have observed regularities in life and nature. It was the Greek mathematician/ philosopher Pythagoras (about 500BC) who first coined the golden number, which was developed centuries later by Leonardo De Pisa, also known as Fibonacci (1170-1250 AD), used in arts and painting by Leonardo Da Vinci (1452-1519 AD), to then be introduced into financial markets by Ralph Nelson Elliott when seeking to improve on the Dow theory in the early 1930s. While in physics physicists argue the case of cause and effect, the most famous one being Newton's third law of motion "to every action

there is an equal and opposite reaction", reality might actually be a bit different or shall we say Newton's statement not so accurate or up-to-date in today's world of





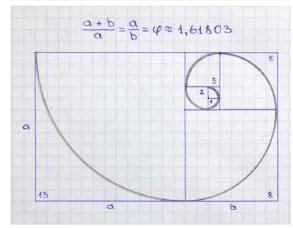
Technical Analysis and the Divine Proportions [continued from page 12]

knowledge. As if in practice, to every action there was a proportional opposite reaction, the world would be flat and everything in "technical terms" moving sideways, which is not exactly the case. As again our "divine number" Phi enters the picture. If we take demography and inflation for example and plot them on a chart, we notice they move hand in hand and follow a well defined proportion as well... Aging, growing, our invisible state of mind or stages of maturing follow that rhythm, vin and yang, feminine and masculine balances in each one of us, all governed and regulated by 1.618, the universe's safe secret code. There is a moving average, an Elliott wave in everything around us.

If you gazed at celestial objects on a darkly sky, or below, down the tiniest particle that constitutes our bodies, you will perceive similarities, analogy and proportion. Behind the apparent chaotic structure and movement of things there is order. While fundamental analysis presents the global financial picture, a telescopic view of financial markets, technical analysis offers the microscopic one. Whoever embarks in the studies of the discipline of technical analysis is set to understand the mysteries, harness the power and connect to the heartbeat of this world... •

Ralf Nelson Elliott, The Wave Principle, Financial World Magazine, 1938

Fibonacci (Golden) Ratio



$$s(x) = \sum_{k=0}^{\infty} F_k x^k$$

$$= F_0 + F_1 x + \sum_{k=2}^{\infty} (F_{k-1} + F_{k-2}) x^k$$

$$= x + \sum_{k=2}^{\infty} F_{k-1} x^k + \sum_{k=2}^{\infty} F_{k-2} x^k$$

$$= x + x \sum_{k=0}^{\infty} F_k x^k + x^2 \sum_{k=0}^{\infty} F_k x^k$$

$$= x + x s(x) + x^2 s(x).$$



- » Industry-leading best price execution.1
- » Transparent, cost-plus pricing discounted by volume to as low as 1/20th penny per U.S. share, 7.5 cents per U.S. options contract and 25 cents per U.S. futures contract, eligible for exchange rebates.²
- » Interactive Brokers LLC is rated 'A-/A-2 Outlook Stable' by Standard and Poor's.
- » Stocks, options, futures, forex, bonds on over 100

 Markets Worldwide in a single IB Universal AccountSM

Call +61 (2) 8093 7301 or visit www.interactivebrokers.com

Interactive Brokers LLC (ARBN 091191141) holds an Australian Financial Services License (#245574) enabling it to deal in derivatives, foreign exchange contracts and securities products to retail and wholesale clients. Interactive Brokers LLC is a participant of the Sydney Futures Exchange (SFE) and member of NYSE, FINRA and SIPC. [1] For additional information regarding best price execution, see interactivebrokers. com/bestexecution [2] Plus exchange, regulatory, transaction and carry fees where applicable. For additional information see interactivebrokers.com/commissions

09-IB12-491

The Three Rules of Protection

by Egyptian Society of Technical Analysts (ESTA)

Trading the market is not easy. In fact it is very difficult. The market becomes harder and more difficult as your wealth gets better. Your great performance is one of the big traps that might affect you negatively if you are not prepared to deal with good performance as well as bad performance.

There are three rules that are very important when investing and trading. In this issue we will be talking about the first rule; the next two rules will be discussed in the next issue.

1—Discipline

This is the most important aspect in trading. Most of us lack discipline because we do not like it all the time. Discipline, however, means using your brain instead of your emotions. It is the most important tool that leads to very good profits on the long-term.

A soccer team that scores a goal keeps its defense alert. They do not attack with the 11 players without covering their back. In the stock market, when we begin to see real profits, we begin to attack with our initial money as well as with all of our profits. We even sell our car and add to our investments. Our defense gets weak, and with any contra move, we can lose all what we gained. Discipline will overcome this very big problem. It will protect our

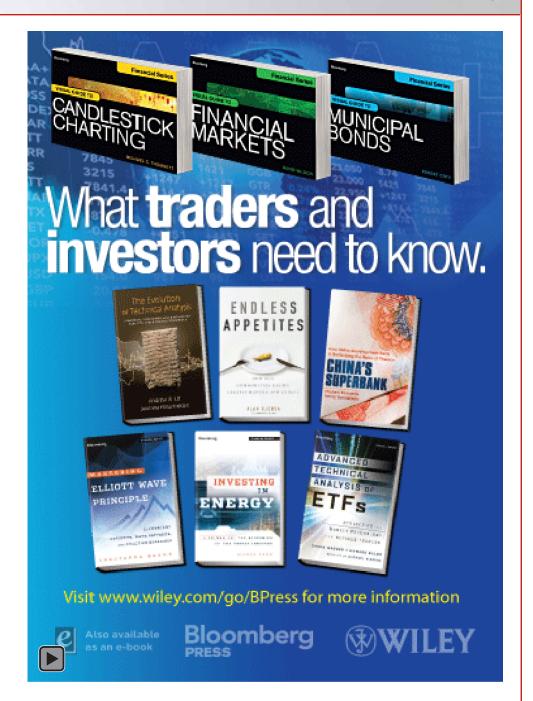
profits, reduce our losses, and keep us safe in this risky market. Without discipline, we are playing a soccer game with no defense.

Know yourself

The first step towards discipline is self knowledge. You should know first why you are planning to trade or invest in the stock market. Is it because you are imitating your friends, or because of your love of adventure, or to increase your wealth? You must know your character. Are you a risk taker in your normal life or a conservative type of individual? This is very important to know because if you are conservative by nature you will not tolerate buying highly volatile stocks, or having a big exposure in one stock, etc... On the other hand, if by nature you are a risk taker, you can afford taking reasonably high risks in the market. Our problem is that we do not match our investment decisions with our real character. This is one of the main reasons why we panic during market corrections. You should also decide if you will be a short-term trader, or more of a long-term investor. This decision will help you know how to trade or invest, what tools to use, when to take profits, etc...

Make your plan

This includes the plan that will govern your buying and selling decisions. This plan



includes the initial amount you will begin with, your time dimension, "for how long will you hold a stock", and the percentage of gains that you plan to make per year that will keep you on the right track. It also includes how much of your money you will withdraw when you make good profits, whether you will reinvest your profits or not, etc... For example, if you decide not to reinvest your money (which, by the way, is a very wise decision) and you find the market booming, deciding to reinvest will be a wrong decision because it contradicts your predefined rule. If you find yourself breaking one of your rules then you are being driven by your emotions. The real problem arises when you win more as you break your rules. You will forget, follow your emotions, and then lose all. If you break your rules, and trade emotionally and win, stop trading immediately. You are being bluffed by your emotions.

Control your risk

This is the most important aspect in trading. Controlling your risk is the major key that leads to profits. It is very important to know that solid profits do not come from how much profit you made. They mainly come from how much loss you made. For example, you can make a string of continuous profits in the stock market, and with one big loss, all of your profits will evaporate. Controlling your risk and keeping your losses small is the major key that will lead to profits. When you initiate a trade, do not think of your

profits. Think of your losses. If you think of your risk, you will control it. This is why stop losses are very important.

A rule of thumb that we must know: "Keeping your losses small is the major key that leads to long-term, solid profits". There are lots of examples of investors who took only one big loss and they are still trying to break even from this big loss after a few years of trading.

Discipline is very crucial in helping you trade and invest in the markets. Setting up rules and sticking to them is very important. These rules can change from time to time as the market changes. Make your rules, stick to them, change them if the market behavior changes, but always stick to your rules and you will be a winner. Trying to take advantage of every opportunity in the market will lead to emotional trading and will ultimately lead to big losses. The market is full of chances that never end. •



Member News

AATI (Indonesia)

October–November 2012, a busy time for AATI (Asosiasi Analis Teknikal Indonesia)

Jakarta Seminar and IFTA 2012 Conference

As we all know, this October 10–13, IFTA held its 25th Annual Conference in Singapore. This is an important event and AATI wanted to promote it to as many people as possible in the Indonesian technical analysis community. We felt like this was a rare occassion, an event not to be missed, regarding both its speakers and theme. Two AATI members were also invited to speak at this event, and another member received the "2011 Bronwen Wood Award". Moreover, the Conference was held in a neighbourhood place, just a two-hour flight from Indonesia's capital city.

In order to promote this Conference, we had an intensive discussion with Conference Director Mr. Robert Grigg, and decided to invite some of IFTA's Conference speakers to do a Seminar in Jakarta to attract attention to the IFTA 2012 Conference, and promote it through local media.

With short notice, Mr. Tom Dorsey and John Bollinger agreed to come to Jakarta to give a one-day Seminar, "New Approach in Managing Portfolio in a Volatile Global Market", presenting different topics from those covered at the Conference in Singapore. The Seminar was promoted and reported by two media, besides our socmed milis-AATI mailing list in yahoo. The Jakarta Seminar event was successful, with 35 persons attending, and seven persons went on to attend the IFTA 2012 Conference in Singapore. AATI's previous best record was four persons attending the IFTA Conference in Egypt. Colleagues who attend the IFTA Conference bring home and share their impressions of the professional atmosphere of the International Federation of Technical Analysts community.

Indonesian 2nd Financial Expo and Forum 2012

This annual event, held by the financial media, was an event for financial industries: capital market, insurance, financial planner, and fund manager. In a Discussion Forum, Mr. M. Alfatih, CFTe, from AATI, was invited to present the Indonesian Capital Market Outlook for 2013.

Trade4Share Charity Seminar

This two-day seminar held November 10–11, 2012 invited 10 speakers, mostly AATI members, to present theory and the market outlook in Jakarta. This event was also a social event to collect funds for an AATI member that has cancer.

Certified Securities Analyst Inauguration

On November 21, 2012, the Securities Analyst Standard Board inaugurated its first Certified Securities Analyst graduate in the



Mr. Muhamad Alfatih, CFTe (right) from AATI as one of the speakers at the IFTA 2012 Conference



AATI delegation to the IFTA 2012 Conference



Mr. Gideon Lapian from AATI, speaker at the IFTA 2012 Conference.



Mr. MM Dandytra, from AATI, winner of the 2011 Bronwen Wood Award



Jakarta "Trade4Share" Charity Event, November 10–11, 2012



Certified Securities Analyst inauguration, November 21, 2012

IFTAUPDATE 2012 Volume 19 Issue 4 page 17

Member News [continued from page 16]

Indonesian Stock Exchange auditorium. This program consisted of nine modules, including a Technical Analysis module. AATI is involved in this program by providing a module and lecturer, as well as AATI members participating in the program.

STAN (Nigeria)

A Gathering of New and Existing Members

The Society for Technical Analysts held a gathering for new and existing members on 3rd November, 2012 at PROT Training Hall on the topic: *Charting the Nigerian Financial Markets*. Speakers Taiwo Balogun and Adeshina Adetunji demystified the future of technical analysis.

In attendance was the CEO, Forte Financial, Mr. Tunji Oba; and the President, Society for Technical Analysts, Nigeria, Mr. Olumide Soyele. Abiodun Babalola also shared his insight on CFTe examinations and encouraged members on the need for certification. He also announced that members can connect directly with the back office through social media such as facebook.com, twitter and youtube, and through a new website to soon be unveiled. New committee members were also instated in the areas of ethics, membership, journal and publications.

Call for Article Submission for STAN Journal

The Society for Technical Analysis, Nigeria is using this medium to welcome other societies' members who wish to submit an

article(s) for our upcoming maiden journal. Standard Technical Analysis articles will be published and STAN will have absolute rights to publish or not to publish any article submitted. Deadline for article submission is 31st January 2013. Articles can be sent to: admin@stanigeria.org

STAN Summit 2013

The First STAN SUMMIT in 2013 and the launch of the maiden edition of the STAN journal is slated for 23rd February, 2013 in Lagos at the Oriental Hotel, Victoria Island at 12.00pm. This publication will enable us to propagate technical analysis education.

Nigerian Stock Brokers Conference 2013

In 2013, the Society for Technical Analysis, as part of her objective to promote Technical Analysis in Nigeria, will be holding a Conference for Nigerian stockbrokers. This great event is scheduled for 25th January, 2013 at the Oriental Hotel, Victoria Island, in Lagos, Nigeria. The event will attract major players in the Nigerian Capital Market and Nigerian Stock Exchange.

This event will highlight the significance of the application of Technical Analysis to Nigerian Financial Markets, broaden the knowledge and understanding of participants on Technical Analysis, and promote IFTA certification. Though there are few people who use technical analysis, over 80% of the major players still rely solely on fundamentals.

We will also feature Thomson Reuters, Metastock representative, who will show participants how metastock is used for charting Nigerian stocks.

Nigeria Trading Expo NITEX 2013

The Society for Technical Analysis will also be a proud partner in the upcoming Nigerian

Trading Expo, NITEX, proposed to be held in Ogun State, Nigeria on March 29th and 30th, 2013 under the administration of Governor Ibikunle Amosun. The event will feature speakers from Nigeria as well as outside Nigeria. Technical Analysis education will be the focal point of the Society for Technical Analysis at this event.



A cross-section of new and existing members



IFTAUPDATE 2012 Volume 19 Issue 4 page 18

Member News [continued from page 17]

TSAASF (USA)

The attractiveness and the value of the TSAASF is reflected in the fact that we now have over one-hundred paid members in 2012.

I wish to thank you each and every member of the TSAASF for her/his fidelity. I hope to personally express my appreciation to you at either our year-end Round Up to be held at Alfred's Steakhouse in December or at the January session to be held at Golden Gate University. The December Round Up will feature three outstanding technicians prognosticating about future market behavior. Then the January session will once again feature our own Board Member, Joe Turner, along with his partner, the world renowned technician and author, Martin Pring. I am confident that Joe and Martin will update us on their latest views regarding "the lost decade." Fresh faces and thanks for the memories.

We welcome several fresh faces to help lead the TSAASF during 2013. Mr. Bart Pestarino, President; Mr. Roman Bogomazov, Program Chair, plus our liaison person to IFTA and to GGU; and Mr. Brad Brenneise who is now the Editor, TSAASF REVIEW.

We wish to say "thank you for the memories" to our outgoing President Mr. Larry Amernick, for his two years of important service. Our special thanks to Mr. Brent Leonard, CMT, for his outstanding job editing and refining the TSAASF REVIEW. And we

wish also to remember with thanks Ms. Daphne Marinopolous for her fine work as Program Chair.

Two major developments are in the store for the TSAASF during 2013. The first is the New Year rollout of the online version of the GGU Graduate Certificate Program in Technical Market Analysis. All of the TA classes are online now, and students can earn their certification remotely through online education. The second is the 26th Annual IFTA Conference hosted by the TSAASF to be held in San Francisco, California, U.S.A. during October 2013. The TSAASF Board Members are working hard to bring and

to highlight the best international talent. Using this opportunity, we would like to invite technical analysts and traders to IFTA's 2013 annual conference, which will be held in San Francisco next fall.

Hank Pruden, Ph. D., Chairman TSAASF



Riding the Dragon Approaches for the next Decade

IFTA2012 Highlights













IFTA 2012 Conference Highlights [continued from page 19]











IFTAUPDATE 2012 Volume 19 Issue 4 page 21

IFTA Member Societies

 $\textbf{AUSTRALIA-ATAA Australian Technical Analysts Association} \ \underline{\textbf{www.ataa.com.au}}$

AUSTRIA—VTAO* Vereinigung Technischer Analysten Österreichs www.vtao.at

BOSNIA and HERZEGOVINA—SMS* Society for Market Studies trzisnestudije.org

CANADA—CSTA Canadian Society of Technical Analysts www.csta.org

CROATIA- CTAA* Croatian Technical Analysis Association

EGYPT—ESTA Egyptian Society of Technical Analysts www.estaegypt.org

FRANCE—AFATE Association Française des Analystes Techniques www.afate.com

GERMANY—VTAD Vereinigung der Technischer Analysten Deutschlands e.V. www.vtad.de

INDIA—ATA The Asociation of Technical Analysis www.taindia.org

INDONESIA—AATI Asosiasi Analis Teknikal Indonesia

ITALY—SIAT Società Italiana di Analisi Tecnica www.siat.org

JAPAN—NTAA Nippon Technical Analysts Association www.ntaa.org.jp

LEBANON—LSTA* Lebanese Society of Technical Analysts

NIGERIA—STAN* Society for Technical Analysts, Nigeria

NETHERLANDS—DCTA Dutch Commission of Technical Analysis

NEW ZEALAND—STANZ Society of Technical Analysts of New Zealand www.stanz.co.nz

PAKISTAN—STAP* Society of Technical Analysts Pakistan www.stap.com.pk/index.html

ROMANIA—AATROM Asociatia Analistilor Tehnici din Romania www.aatrom.org

SAUDI ARABIA—SSTA* Saudi Society of Technical Analysts www.saudi-sta.org

SCANDINAVIA—STAF Skandinaviens Tekniska Analytikers Förening www.staf.nu

SINGAPORE—TASS Technical Analysts Society (Singapore) www.tass.org.sq

SOUTH AFRICA—TASSA Technical Analysts Society of Southern Africa www.tassa.org.za

SWITZERLAND—SAMT Swiss Association of Market Technicians www.samt-org.ch

UNITED KINGDOM—STA Society of Technical Analysts Ltd. www.sta-uk.org

USA—TSAASF Technical Securities Analysts Association www.tsaasf.org

USA—AAPTA American Association of Professional Technical Analysts www.aapta.org

IFTA Update Schedule

IFTA Update is the quarterly electronic newsletter of the International Federation of Technical Analysts, reaching more than 6,900+ IFTA colleagues worldwide. The *Update* is an efficient and cost-effective way to communicate with IFTA's member societies and colleagues.

PUBLICATION SCHEDULE

March Issue	Education articles:	February 15—s	end submissions to	newsletter@ifta.org
	All other content:	March 1—send	submissions to adr	min@ifta.org

June Issue	Education articles:	May 15	All other content:	June 1
September Issue	Education articles:	August 15	All other content:	September 1
December Issue	Education articles:	November 15	All other content:	December 1

For more information and to advertise,

visit our website http://www.ifta.org/publications/newsletter/

Board of Directors

President Rolf Wetzer, Ph.D. (SAMT)

Email: rolf.wetzer@sarasin.ch

Vice-President—the Americas William Chin, MBA (CSTA)

Email: wchin@e3m.com

Vice-President—Asia Akira Homma, CFA, CIIA, CFTe, FRM, CMA, CMT (NTAA)

Email: ahomma.nettai@gmail.com

Vice-President—Europe Deborah Owen, FSTA, CFTe (STH)

Email: editor@irc1oo.com

Vice-President—Middle East, Africa Mohamed Ashraf Mohfauz, CFTe, CETA (ESTA)

Email: mohamed.ashraf.esta@gmail.com

Treasurer Ralph Böckel, CFA Email: ralph.bockel@freenet.de

Certification Director Saleh Nasser, CMT (ESTA)

Email: snasser@link.net

Accreditation Director Roberto Vargas, CFTe (TSAASF)

Email: roberto.vargasr@ifta.org

Marketing Director Dan Valcu, CFTe (AATROM)

Email: ta@educofin.com

Strategic Development Director Robert Grigg (ATAA)

Email: robert.grigg@ifta.org

Conference Director Roman Bogomazov (TSAASF)

Email: roman.bogomazov@ifta.org

Journal Director Aurélia Gerber, MBA, CFA (SAMT)

Email: <u>aurélia.gerber@ifta.org</u>

Website Content Director Akihiro Niimi, MFTA (NTAA)

Email: niimia@aifaminc.com

Membership Director David Furcajg, CFTe, MFTA (AFATE)

Email: <u>dfurcajq@3rdwaveconsultant.com</u>

STAFF

Executive Director Beth W. Palys, FASAE, CAE
Vice President, Meetings Grace L. Jan, CAE, CMP
Senior Member Services Manager Linda Bernetich
Marketing Manager Julie Hill
Senior Graphic Designer Jon Benjamin
Production Manager Penny Willocks
Accounting Dawn Rosenfeld

IFTA HEADQUARTERS

International Federation of Technical Analysts 9707 Key West Avenue, Suite 100 Rockville, MD 20850 USA Phone: +1 240-404-6508 Fax: +1 301-990-9771 Email: admin@ifta.org

^{*} Developing

page 22

IFTAUPDATE EDUCATION LOUNGE SUBMISSION GUIDELINES

Dear prospective author,

We appreciate your interest to contribute with articles to over 6,900+ member IFTA audience. The mix of multicultural institutional and retail traders, investors, analysts, and financial experts is a great target to address. We are convinced that their feedback will be great and you'll add more articles in the future. Before submitting your article please take a moment and observe our guidelines for Education Lounge contributors. Many have already published articles, others are new in this business, but both categories want to share their technical analysis expertise with our members.

Step 1—You've got an Idea!

The editorial team is continuously looking for practical articles emanating from your experience as a hands-on practitioner in the industry or academic circles. Although the focus of Education Lounge remains on technical analysis, ideas about risk and capital management, statistics, quantitative trading, psychology, new trends in trading can be also translated into high-quality articles. Best is to send us first an email at newsletter@ifta.org with a very short article outline. (Note: Authors will not get any financial compensation for articles submitted.)

Step 2—Writing the Article

We will reply and hopefully your idea will not overlap with existent articles in the pipeline. Your article should cover at least two pages of text and stretch over a maximum of six pages including charts and tables. Use Microsoft Word to type the text and generate a .DOC file. The text will be doubled-spaced and use Times Roman 12 as font. Although an editor will check the grammar, the accuracy and readability remain your responsibility before submitting the final material. It's a good idea to use these two features during and at the end of writing your article:

- 1. Microsoft Word spelling & grammar check
- 2. Language in UK English style http://www.ifta.org/public/files/member-resources/d-ifta-style-Style-Guide-to-Thesis-Writing.pdf
- 3. Word clouds to confirm that the article conveys the proposed message http://www.wordle.net/create

It's highly recommended to follow this structure:

Title

Titles sell so it's worth taking time to play with various constructions until you'll find the best one. Use maximum 10 words to convey a strong message.

Subtitle

This information (max 20 words) adds value to the title.

Abstract

A brief summary (600 characters including spaces) of your article that will help the reader understand quickly the purpose of the article.

Section N Title

Use up to 5 words to highlight the main idea of the section.

Section N Body

Since the article has a modular structure, each section should describe in detail (text + charts + tables) an important idea of your article.

Charts and Tables

Naming standards for charts and tables are very important. Chart file names should reflect the corresponding figures inside the document. For example, Figure 2 in the article should be linked to a file named Figure-2.jpg or Figure-2.tif. Same naming convention applies to tables. Each chart and table in the document should contain a caption as indicated in the example on page 23-24. Please submit each chart as a separate file in addition

to the charts embedded in the Microsoft Word Document.

Conclusions

Use this section (up to 600 words) to summarize the findings and generate interest for follow-ups.

Bibliography/Suggested Reading

Indicate your sources used for the article together with any reference to additional reading for a better understanding of the subject. http://www.ifta.org/public/files/member-resources/d-ifta-style-A-Guide-To-Referencing-[Oxford].pdf

About the Author

This section is about you, your credentials, how readers can contact you and other professional information you want to convey.

Step 3—Who Owns the Copyright?

By submitting the article for publication in the Education Lounge you agree to transfer the copyright to IFTA. Very important: Please specify if the article has been already published and its copyright is owned by another publisher.

Step 4—The Checklist

Verify the compliance with Author's Guidelines checklist below.

IFTA Update Education Lounge Submission Guidelines [continued from page 22]

Step 5—It's Time to Submit Your Article

The article is ready and complies with the guidelines ('Y' to all checklist entries). Send an email to newsletter@ifta.org and attach the following items:

- The Microsoft Word document (.DOC) containing only the text and references to charts and tables
- All charts and tables (.JPG .TIF .PDF .EPS)

Step 6—Confirmation from Education Lounge Editor

Once submitted, your article will be subject to a peer review process. There is no guarantee the article will be published in the Education Lounge. In any case, you will receive a message from the Editor indicating whether it will be published or not.

EXAMPLE———

Lorem ipsum dolor sit amet Vestibulum eleifend fringilla odio quis vehicula. Nullam vitae dolor id ante consectetur congue

by Joe Doe, CFTe

Donec aliquet, eros in interdum eleifend, risus justo sodales erat, non dignissim tortor lectus at eros. Nullam vitae urna at mauris laoreet lobortis. Donec lorem tortor, sollicitudin eget sodales vitae, fermentum sed odio. Integer id ultrices eros. Pellentesque habitant morbi tristique senectus et netus

Author's Guidelines Checklist

1	You've got an idea and want to write an article about this subject for IFTA	Send an email to newsletter@ifta.org with a short article outline. Wait for a reply.
2	The reply from the Editor is positive	Go to 4
3	The reply is negative	There is another similar article waiting in the pipeline or the topic is outside the editorial program of IFTA newsletter. We invite to consider another contribution.
4	You start writing the article	Follow the Author's Guidelines
5	Is the article title compelling?	Y/N (max 10 words)
6	Is the subtitle included? Does it add value?	Y/N (max 20 words)
7	Is the abstract comprehensive enough to attract the reader's interest?	Y/N (max 600 characters including spaces)
8	Does each section have a title and detailed descriptive text + charts/tables?	Y/N
9	Is the format of each chart / table .JPG .TIF .PDF or .EPS (at least 150 dpi resolution)?	Y/N
	Is each chart/table properly named and sent as a separate file in addition to the embedded images in the Microsoft Word document? (e.g. Figure-N.jpg or Table-N.jpg)	Y/N
10	Do Conclusions summarize the findings?	Y/N
11	Is Bibliography / Suggested reading included?	Y/N
12	Did you insert About the author section?	Y/N
13	Did you use double-spaced Times Roman 12?	Y/N
14	Explain in a separate note where and when the article has been previously published. Who owns the copyright?	The Editor makes a decision.
15	Submit the article by email to newsletter@ifta.org	The Editor receives it and submits it to a peer review process.
16	Expect a reply from the Editor	Positive (it will be published). Negative (consider another contribution).

et malesuada fames ac turpis egestas. Vivamus id arcu et arcu lobortis gravida a vitae nulla. Cum sociis natoque penatibus et magnis dis parturient montes, nascetur ridiculus mus. Fusce felis tortor, cursus eu volutpat quis, suscipit a justo.

Section 1 Title

Phasellus malesuada egestas dolor ut tempor. Duis semper cursus volutpat. Nulla mauris elit, ornare et dapibus eu, ultricies at sapien. Aenean ut ligula nisi, ut euismod nisi. Phasellus gravida pharetra tellus, eu euismod ligula aliquet eu. Vivamus imperdiet mauris nec lacus sagittis ut mollis diam cursus. Pellentesque consectetur erat turpis, a ultrices leo. Fusce porttitor, mi et ultrices interdum, dui libero.

<Insert here Figure 1.jpg>

IFTAUPDATE 2012 Volume 19 Issue 4 page 24

IFTA Update Education Lounge Submission Guidelines [continued from page 23]

Figure 1: Pellentesque consectetur erat turpis, a ultrices leo. Fusce porttitor, mi et ultrices interdum, dui libero pharetra nisi, semper cursus est massa non felis.

Vestibulum eleifend fringilla odio quis vehicula. Nullam vitae dolor id ante consectetur congue. Sed a nisi risus. Suspendisse potenti. Morbi euismod nisl quis leo semper gravida. Integer id dui enim. Donec ac justo felis, sit amet porta mi.

In vestibulum accumsan magna. Proin pellentesque sem nec nibh tempor et gravida diam pretium. Proin vel augue sapien, sed feugiat lorem. Sed arcu arcu, tincidunt at elementum a, eleifend et justo. Vestibulum ante ipsum primis in faucibus orci luctus et ultrices posuere cubilia Curae; Vestibulum ante ipsum primis in faucibus orci luctus et ultrices posuere cubilia Curae; Morbi lacus nisi, gravida vel lobortis sit amet, mattis tempus justo. Nulla dignissim ante non dui euismod in eleifend turpis suscipit.

Section 2 Title

Phasellus malesuada egestas dolor ut tempor. Duis semper cursus volutpat. Nulla mauris elit, ornare et dapibus eu, ultricies at sapien. Aenean ut ligula nisi, ut euismod nisi. Phasellus gravida pharetra tellus, eu euismod ligula aliquet eu. Vivamus imperdiet mauris nec lacus sagittis ut mollis diam cursus. Pellentesque consectetur erat turpis, a ultrices leo. Fusce porttitor, mi et ultrices interdum, dui libero pharetra nisi, semper cursus est massa non felis. Etiam eget sagittis diam.

Vestibulum eleifend fringilla odio quis vehicula. Nullam vitae dolor id ante consectetur congue. Sed a nisi risus. Suspendisse potenti. Morbi euismod nisl quis leo semper gravida. Integer id dui enim. Donec ac justo felis, sit amet porta mi.

In vestibulum accumsan magna. Proin pellentesque sem nec nibh tempor et gravida diam pretium. Proin vel augue sapien, sed feugiat lorem. Sed arcu arcu, tincidunt at elementum a, eleifend et justo. Vestibulum ante ipsum primis in faucibus orci luctus et ultrices posuere cubilia Curae; Vestibulum ante ipsum primis in faucibus orci luctus et ultrices posuere cubilia Curae; Morbi lacus nisi, gravida vel lobortis sit amet, mattis tempus justo. Nulla dignissim ante non dui euismod in eleifend turpis suscipit. Donec aliquam elit at diam porttitor volutpat. Curabitur condimentum, magna quis fringilla conque, nibh dui convallis turpis, et volutpat lectus neque vel lacus.

Section 3 Title

Phasellus malesuada egestas dolor ut tempor. Duis semper cursus volutpat. Nulla mauris elit, ornare et dapibus eu, ultricies at sapien. Aenean ut ligula nisi, ut euismod nisi. Phasellus gravida pharetra tellus, eu euismod ligula aliquet eu. Vivamus imperdiet mauris nec lacus sagittis ut mollis diam cursus. Pellentesque consectetur erat turpis, a ultrices leo. Fusce porttitor, mi et ultrices interdum, dui libero pharetra nisi, semper cursus est massa non felis. Etiam eget sagittis diam. Massa non felis. Etiam eget sagittis diam.

<Insert here Figure 2.jpg>

Figure 2: Pellentesque consectetur erat turpis, a ultrices leo. Fusce porttitor, mi et ultrices interdum, dui libero pharetra nisi, semper cursus est massa non felis.

Vestibulum eleifend fringilla odio quis vehicula. Nullam vitae dolor id ante consectetur congue. Sed a nisi risus. Suspendisse potenti. Morbi euismod nisl quis leo semper gravida. Integer id dui enim. Donec ac justo felis, sit amet porta mi.

In vestibulum accumsan magna. Proin pellentesque sem nec nibh tempor et gravida diam pretium. Proin vel augue sapien, sed feugiat lorem. Sed arcu arcu, tincidunt at elementum a, eleifend et justo. Vestibulum ante ipsum primis in faucibus orci luctus et ultrices posuere cubilia Curae; Vestibulum ante ipsum primis in faucibus orci luctus et ultrices posuere cubilia Curae; Morbi lacus nisi, gravida vel lobortis sit amet, mattis tempus justo. Nulla dignissim ante non dui euismod in eleifend turpis suscipit. Donec aliquam elit at diam porttitor volutpat. Curabitur condimentum, magna quis fringilla congue, nibh dui convallis turpis, et volutpat lectus neque vel lacus.

Conclusions

Vestibulum eleifend fringilla odio quis vehicula. Nullam vitae dolor id ante consectetur congue. Sed a nisi risus. Suspendisse potenti. Morbi euismod nisl quis leo semper gravida. Integer id dui enim. Donec ac justo felis, sit amet porta mi. In vestibulum accumsan magna. Proin pellentesque sem nec nibh tempor et gravida diam pretium. Proin vel augue sapien, sed feugiat lorem. Sed arcu arcu, tincidunt at elementum a, eleifend et justo. Vestibulum ante ipsum primis in faucibus orci luctus et ultrices posuere cubilia Curae; Vestibulum ante ipsum primis in faucibus orci luctus et ultrices posuere cubilia Curae; Morbi lacus nisi, gravida vel lobortis sit amet, mattis tempus justo. Nulla dignissim ante non dui euismod in eleifend turpis suscipit. Donec aliquam elit at diam porttitor volutpat. Curabitur condimentum, magna quis fringilla congue, nibh dui convallis turpis, et volutpat lectus neque vel lacus.

Bibliography/Suggested Reading

Apple, Dennis [2001], How to Control Riks, Publishing House 2.

Stevenson, John [2010], Technical Analysis for Traders, Publishing House 1.

About the Author

In vestibulum accumsan magna. Proin pellentesque sem nec nibh tempor et gravida diam pretium. Proin vel augue sapien, sed feugiat lorem. Sed arcu arcu, tincidunt at elementum a, eleifend et justo. Vestibulum ante ipsum primis in faucibus orci luctus et ultrices posuere cubilia Curae; Vestibulum ante ipsum primis in faucibus orci luctus et ultrices posuere cubilia Curae; Morbi lacus nisi, gravida massa non felis. Etiam eget sagittis diam massa non felis. Etiam eget sagittis diam mattis tempus justo. Magna quis fringilla congue, nibh dui convallis turpis, et volutpat lectus neque vel lacus.

page 25

IFTAJOURNAL 2014 CALL FOR SUBMISSIONS

The IFTA Journal is an annual publication established by the International Federation of Technical Analysts. It is collated by a committee of IFTA colleagues. The IFTA Journal is essential reading for academics, students and practitioners of technical analysis in all arenas. It is an excellent reference source for anyone interested in technical analysis, containing a wealth of resource material.

Credibility And Recognition

The IFTA Journal is the only international journal of technical analysis with original contributions from all continents covering developments in technical analysis in global markets. The Journal reaches leading practitioners and students of TA throughout the world.

The IFTA Journal is a major professional resource. Its archival online publication on the IFTA web site will make your original work available as a future resource to the worldwide community of technical analysts.

Topics

IFTA is seeking papers that cover developments impacting, either

directly or indirectly, on the field of technical analysis; they may be drawn from such areas as:

- Basic market analysis techniques
- Indicators—sentiment, volume analysis, momentum, etc.
- Global and intra-global TA
- Styles of TA
- Data
- The changing role of TA in the investment community.

We would especially like to see contributions that draw from areas not previously examined, and/or topics tangential to technical analysis.

The above list is just a guide and should in no way be considered restrictive. We wish to make the *Journal* open to new and innovative ideas from all areas of TA and those that connect with it.

Submitting Contributions

Registration and submission of contributions is via the web at www.ifta.org, or by email to the editor, Aurélia Gerber, journal@ifta.org.

Language

Contributions must be submitted in English with British grammar required.

Writing Style

Papers should be written in a Thesis style and a guide can be found in the following links:

http://www.ifta.org/public/files/ member-resources/d-ifta-style-Style-Guide-to-Thesis-Writing.pdf

http://www.ifta.org/public/files/ member-resources/d-ifta-style-MS-Guidance-on-Presentation.pdf

Referencing

All texts referred to in the paper must be appropriately referenced with a bibliography and endnotes (footnotes will not be accepted.) Please use the following guides:

http://www.ifta.org/public/files/ member-resources/d-ifta-style-A-Guide-To-Referencing-[Oxford].pdf

Responsibility for the accuracy of references and quotations is the author's. We expect these to be checked thoroughly by the author before submission.

All references are to be included as endnotes. No separate list of references or bibliography should be provided.

Figures, Charts and Tables

Illustrations and charts must be referred to by Figure Number and source (when applicable). Tables must be referred to by Table Number and source.

Length Of Contribution

Papers should be approximately 1200 to 3000 words, with supporting graphs and charts.

Format

We ask for submission in MS Word or other text format. PDF format will not be accepted. Charts and graphs may be in gif or jpeg, but we ask that authors also keep a tif format in case it is required for printing purposes. An Excel spreadsheet supporting your submission may also be submitted.

IFTA Journal 2014 Call for Submissions [continued from page 25]

Editorial Timeline

December 15	Call for papers distributed
May 31	Deadline for all submissions
May 31	Papers distributed for review
July 31	Reviewer's comments returned to editor
August 16	Notification of acceptance/rejection
August 31	Submission to printer
October 2013	Worldwide distribution
December 2013	Web publication

For more information, see out website http://www.ifta.org/publications/journal/

Licenses And Copyright

We require all submissions to include the author's signature on the Publication Agreement at the end of this document. (see Publication Agreement.)

We may publish on a website. We require that you place your submission under the Creative Commons Attribution-NonCommercial 3.0 http://creativecommons.org/licenses/by/3.0/.

Unless another license is noted, we will assume that your contribution is under this license.

Selecton of Contributions

Contributions are selected based on their content by the *IFTA Journal* Editorial Committee. Please understand that we cannot accept all contributions. Depending on the number and quality of the submissions and the Editor's findings, selections are not negotiable.

Remuneration

The International Federation of Technical Analysts is organised and operated by volunteers and supported by its members. We ask you to understand that we will not be able to pay for contributions.

Questions

For more information, please contact journal@ifta.org.

Publication Agreement

The following is an agreement between

author(s) and the International Federation of Technical Analysts, Inc., concerning

a work written by the author(s).

Author's Grant of Rights

The author(s) grants to the publisher exclusive first publication rights in the work, and further grants a non-exclusive license for other uses of the work for the duration of its copyright in all languages, throughout the world, in all media. The publisher agrees to publish the article in the *IFTA Journal*. The publisher shall include a notice in the work stating "Copyright [author(s)'s name(s)]." Readers of the article may copy it without the copyright owner's permission only if the author(s) and publisher are acknowledged in the copy, and copy is used for educational, not-for-profit purposes."

Author(s)'s Ownership of Copyright

Copyright in the work remains with the author(s).

Warranty of Authorship

The author(s) warrants to the publisher that the article is original and that he/she is/are the sole author(s) and has the full power to make this agreement. The author(s) indemnifies the publisher against any losses and other expenses, including reasonable attorney's fees, after final judgment of any claim or action against any of all of these warranties.

Author(s) name(s)

Author(s) signature(s)

Date

Upon acceptance, please fax or email completed Publication Agreement to: IFTA Headquarters, (fax) +1 301-990-9771 or (email) admin@ifta.org

IFTAJOURNAL 2014 RATE CARD

Editorial and Readership Profile

The annual *IFTA Journal* publishes original, well-documented papers and articles on a diverse range of topics related to the technical analysis of financial and commodity markets. The *Journal* provides colleagues and interested persons with continuing education in Technical Analysis (TA). The broad editorial content helps colleagues remain informed of the developments and leading body of work in Technical Analysis.

The IFTA Journal is the only international journal of technical analysis reaching a global audience of interested and dedicated practitioners of TA throughout the financial community. It is read by Analysts, Fund Managers, Financial Writers and other decision makers throughout the international financial industry.

The IFTA Journal is distributed on the web and a print copy is provided to IFTA colleagues and delegates at the yearly IFTA International Conference, building awareness, visibility and providing extra exposure for your message.

Circulation and Readership

Total Circulation	Published on the web
Coverage	Worldwide
Readership served	Institutional Analysts,
	Account Mangers,
	Fund Managers,
	Investors and Students
Publication Schedule	December 2013

Editorial Committee and Staff

Editor	Aurélia Gerber
Staff	Linda Bernetich

Organizational Affiliation

International Federation of Technical Analysts, Inc. 9707 Key West Avenue, Suite 100 Rockville, MD 20850 USA

Telephone	+1 (240) 404-6508
Email	journal@ifta.org

Preferred Position Rates

Backcover (cover 4)	\$1,800.00
Inside back (cover 3)	\$1,500.00
Inside front (cover 2)	\$1,300.00

2014 Issue Deadline Date

June 30, 2013

Material Specifications

Full page ad format = 8.5" x 11" (215 x 280mm) 300dpi JPEG or PDF. Include crop marks and room for bleed.

Printing

Perfect binding Journal/Book Format, 8.5" x 11", 80# gloss weight. Aqueous Coating on covers. (This is a clear water based coating that adds a high gloss finish and additional protection to the *Journal*, and will give your printed advertisement a richer look.)

General Information

Principles Governing Advertising in the IFTA Journal

These principles, developed jointly by the editorial committee of IFTA, are applied by the International Federation of Technical Analysts (IFTA) to ensure adherence to the highest ethical standards of advertising and to determine the eligibility of products and services for advertising in IFTA print and electronic publications.

As a matter of policy, IFTA will sell advertising space in its publication when the inclusion of adverting does not interfere with the mission or objectives of IFTA.

The appearance of advertising in IFTA publications is neither a guarantee nor an endorsement by IFTA.

Advertising Acceptance Policy

All advertisements must be submitted in writing. Advertising is subject to approval by IFTA. All advertisements must be non-discriminatory and comply with all applicable laws and regulations. IFTA reserves the right to decline, withdraw and or copy edit at our discretion. Every care is taken to avoid mistakes, but responsibility cannot be accepted for clerical or printer's error.

Payment

Prepayment by check, credit card (Visa, Master Card or American Express) or wire transfer is required for all ads. Bank details will be provided to you upon request.

Cancellation and Changes

We will send out an acknowledgement confirming your order. You will be required to check that your ad and scheduling are correct. Any changes, cancellations or corrections must be communicated to IFTA in writing, by fax, e-mail or mail, prior to the submission closing date.

Orders, Materials & Payment

Please send all orders, materials, payments and related communications to IFTA at admin@ifta.org.

Advertising Rates (pricing in USD)

	Full Page	\$1,200.00
	2/3 page	\$1,056.00
	1/2 page	\$823.00
	1/3 page	\$545.00
	1/4 page	\$300.00